Journal of Organometallic Chemistry, 174 (1979) 343-354 © Elsevier Sequoia S.A., Lausanne – Printed in The Netherlands

PREPARATION, PROPERTIES AND STRUCTURE OF STABLE IONIC DIALKYLBIS(2,2'-BIPYRIDINE)COBALT(III) TETRAALKYLALUMINATE AND RELATED COMPLEXES

SANSHIRO KOMIYA, MOTONORI BUNDO, TAKAKAZU YAMAMOTO * and AKIO YAMAMOTO *

Research Laboratory of Resources Utilization, Tokyo Institute of Technology, 4259 Nagatsuta, Midori-ku, Yokohama 227 (Japan)

(Received February 22nd, 1979)

Summary

Two types of dialkylcobalt(III) complexes containing the 2,2'-bipyridine ligand have been isolated as products of the reactions of tris(2,4-pentanedionato)cobalt(III) (Co(acac)₃), 2,2'-bipyridine (bpy), and alkylaluminums in diethyl ether. When high Al/Co ratios (Al/Co > 7) were used, ionic complexes, dialkylbis(2,2'-bipyridine)cobalt(III) tetraalkylaluminates, $[CoR_2(bpy)_2][AlR_4]$ (R = CH₃, C₂H₅) were obtained exclusively. Similar reactions at lower ratios (Al/Co = 1.5-2.0) gave neutral CoR₂(acac)(bpy) (R = CH₃, C₂H₅, n-C₃H₇, i-C₃H₇). These compounds were characterized by IR and NMR spectroscopy as well as by elemental analysis and chemical reactions. Molecular structural analysis of the cationic dimethylcobalt compound confirmed the *cis* configuration. Stepwise formation of $[CoR_2(bpy)_2][AlR_4]$ from Co(acac)₃ is postulated and the mechanism of the alkylation reaction is discussed.

Introduction

Much attention has been devoted to organocobalt chemistry, especially that related to the naturally occurring compound, vitamin B_{12} coenzyme. A number of alkylcobalt(III) complexes stabilized by macrocyclic ligands such as dimethylglyoximine and tetraphenylporphin have been reported [1]. However, only a few examples of alkylcobalt(III) complexes having other types of ligands than these macrocycles are known [2]. In the course of our investigations of various transition metal alkyl complexes, we have found that remarkably stable cationic dialkylcobalt complexes, $[CoR_2(bpy)_2][AlR_4]$, are produced by the reaction of $Co(acac)_3$ with an excess of AlR₃ in the presence of bpy ligand *,

* bpy = 2,2'-bipyridine.

Compounds	nds	Yield (%)	M.p. (dec.) (°C) ^b	Λ (<u>1</u> 2 ⁻¹ cm ²)	Analyses (found (caled.)) (%)	nd (caled.)) (??	-
					0	. H	z
Ia	[Co(CH ₃)2(bpy)2][A](CH ₃)4] ^d	82	130-135	21.3	61.8(63.9)	6.0(7.0)	12.1(11.5)
Ib	[Co(C2H5)2(bpy)2][Al(C2H5)4] ^a	73	120-123	35.0	68.3(67.1)	8.4(8.1)	9-9(9.8)
١٧	[Co(CH ₃)2(bpy)2][Al(C ₂ H ₅)4]		104-105		65.9(66.2)	8.2(7.8)	10.1(10.3)
IIa	[Co(CH ₃) ₂ (bpy) ₂]Cl · (CH ₂ Cl ₂)	20 - 50	υ		52.3(52.9)	4.3(4.6)	11 6(10 7)
IIb	[Co(C2H5)2(bpy)2]Cl • (CH2Cl2)	20 - 50	0		50.7(51.7)	4.8(4.9)	9-2(9.5)
Illa	[Co(CH ₃) ₂ (bpy) ₂][B(C ₆ H ₅) ₄] • (H ₂ O)	100	191 - 195		74.4(74.8)	5.9(6.0)	7.5(7.6)
qIII	[Co(C2H5)2(bpy)2][B(C6H5)4] · (H2O)	100	125-130	26.0	75.3(75.2)	5.7(6.3)	6.9(7.3)

TABLE 1

as we have already noted in a preliminary communication [3]. In this paper we report the details of the preparation, chemical properties, and structure of the cationic dialkylcobalt complexes,

Although cationic alkyltransition metal species with an aluminate anion as counter ion are often assumed to be formed in Ziegler type catalytic systems and their role in catalyses has been discussed [4], no study has been made of their properties by isolating the compounds from such reaction mixtures. We also found that employment of smaller ratios of AlR₃ to Co(acac)₃ in the reaction of Co(acac)₃, AlR₃, and bpy gives neutral dialkylcobalt(III) complexes which are formulated as CoR₂(acac)(bpy) and which will be described here together.

Results and discussion

Preparation and spectroscopic properties of cationic dialkylcobalt(III) complexes

Reaction of Co(acac)₃ with an excess of $AlR_3(Al/Co > 7)$ in the presence of bpy in diethyl ether gave red cationic dialkylcobalt(III) complexes.

$$Co(acac)_{3} + bpy + AlR_{3} \xrightarrow[in \ Et_{2}O]{in \ Et_{2}O} [CoR_{2}(bpy)_{2}][AlR_{4}]$$
(1)
1:3.4:ca.8 (Ia, R = CH₃; Ib, R = C₂H₅)

Table 1 summarizes analytical data, decomposition points, and equivalent electric conductivities of Ia, Ib, and related complexes. These cationic dialkylcobalt(III) complexes are quite stable at room temperature under nitrogen and in dry air. Their thermal decomposition starts at temperatures higher than 100°C, evolving alkane and alkene (For R = CH₃ (d.p. = 140–142°C): CH₄ (46%), H₂ (trace); For R = C₂H₅ (d.p. = 106–109°C): C₂H₄ (33%), C₂H₆ (46%), H₂ (trace), the yields being based on the total molar amount of alkyl group.) The large electric conducitivities of Ia and Ib strongly support their ionic structures. IR and NMR spectral data of the complexes are given in Tabel 2. The IR spectra of Ia and Ib show strong ν (C–H) bands at 2800–2950 cm⁻¹, characteristic bands of AlR₄⁻⁻ at 680 cm⁻¹ and 630 cm⁻¹ [5] and several bands assignable to coordinated bpy ligands. The IR spectrum of complex Ia shows two weak bands at 540 cm⁻¹ and 330 cm⁻¹ which disappear on thermolysis and might be assigned to ν (Co–C).

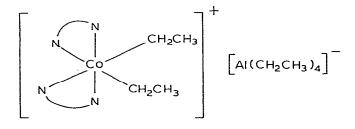
Methyl and methylene protons of $[AlEt_4]^-$ in Ib appear in its ¹H NMR spectrum as characteristic multiplets due to coupling with the Al nucleus (I = 5/2) [6]. On the other hand, the methyl and methylene protons of the ethyl groups bonded to cobalt are observed as a triplet and a couple of quartets, respectively. The appearance of the Co-<u>CH₂</u>-CH₃ signal as a couple of quartets indicates that the ethyl groups are bonded to an asymmetric central cobalt atom [7], hence a *cis* configuration for Ib is suggested. The complex pattern of the coordinated bpy signals of Ib also supports the *cis* configuration. Thus the NMR spectrum of Ib shows two different types of pyridyl rings, one type being mutually *trans* and the other *trans* to the ethyl groups:

5	Compounds		Temp.	Solvent	Chem	Chemical shift			IR spectra (cm ⁻¹) ⁺	a (c. 111.) a	
	22	×	2		CoR2		AIR4	Others (aromatic)	ν(C—H) in CoR	ν(C—H) in AlR4	
Ia Ib	CH ₃ C2H ₅	Al(CH ₃)4 Al(C ₂ H ₅)4		CD2Cl2 CD3)2CO CD2Cl2	CH3 CH3 CH3 CH3 CH3 CH2	0.60 (6 H, s) 0.74 (6 H, s) 0.07 (6 H, t(8)) 1.59 (2 H, q(8))	CH ₃ -1.3 (12 H, m) CH ₃ -0.9 (12 H, m) CH ₃ -0.6 (8 H, m) CH ₃ 0.9 (12 H, m)	7.2–8.7 (16 H, c) 7.2–8.8 (16 H, c) 7.0–8.6 (16 H, c)	a a	2900s 2800(sh) 2920(sh) 2880(sh)	680s 630s
				(CD ₃) ₂ CO	CH3 CH2	1.74 (2 H, q(8)) 0.01 (6 H, t(8)) 1.61 (2 H, q(8))	CH ₂ -0.5 (8 H, m) CH ₃ 1.0 (12 H, m)	7,3—8,8 (16 H, c)		2840s 2775(sh)	
IIa	CH3	5	ני ני. ג ג	D20 CD30D	CH3 CH3	1.82 (2 H, q(8)) 0.03 (6 H, s) 0.78 (6 H, s)		6.98.2 (16 H, c) 7.48.9 (16 H, c)	2930m 2860m		
IIb	C2H5	5	r.t.	D2O	CH ₃ - CH ₂	-0.46 (6 II, 1(8)) 1.17 (2 H, q(8))		6.9—9.2 (16 II, c)	2930m 2930m 2870m		
			r.t.	CII3OD	CH3 -	1.35 (2 H, q(8)) 0.05 (6 H, t(8)) 1.57 (2 H, q(8))		6,8—8,5 (16 11, c)	2790w		
IIIa	CH ₃	B(C ₆ H ₅) ₄	r.t.	(CD3)2CO	CH2 CH3	1.72 (2 H, q(8)) 0.76 (6 H, s)		6.7—8.6 (36 H, c)	2930 w		
qIII	C2H5	B(C ₆ H ₅)4	r.t.	(CD3)2CO	CH ₃	0.01 (6 H, t (8)) 1.66 (2 H, q(8))		6.7—8.6 (36 II, c)	2930w 2930w 2830w		
1	CH ₃	Al(C2H5)4	r.t.	(CD ₃)2CO	CH2 CH3	1.84 (2 H, q(8)) 0.74 (6 H, s)	CI1 ₂ 0.45 (8 II, m) CH ₃ 1.0 (12 II, m)	7,2—8.6 (16 11, c)	ŝ	2920(sh) 2880(sh) 2840s 2775(sh)	600s

-

346

TABLE 2



where \tilde{N} N represents 2,2'-bipyridine ligand. The ¹H NMR spectrum of 2,2'-bipyridine ligand of the methyl analogue, Ia, is explained similarly.

Chemical properties of dialkylbis(2,2'-bipyridine)cobalt(III) aluminate

The inertness of Ia and Ib toward water is noteworthy. This is surprising if one thinks of the extreme sensitivity of other non-transition metal salts with tetraalkyl aluminate anion. Strong acids such as concentrated sulfuric acid, however, cleave the alkyl—cobalt and —aluminum bonds to liberate alkane. The amounts of the alkanes released provided further support for the proposed structures with a total of six alkyl groups.

 $[CoR_2(bpy)_2][AlR_4] + H_2SO_4 \rightarrow 6 RH$

On the other hand, dry hydrogen chloride reacts only with the aluminate anion to release four equivalents of alkane in diethyl ether, but Co–R bonds remain intact giving red cationic complexes of $[CoR_2(bpy)_2]Cl$.

$$[CoR_{2}(bpy)_{2}][AlR_{4}] + HCl \rightarrow [CoR_{2}(bpy)_{2}]Cl + 4 RH$$
(4)
(I) excess (II)

(IIa, $R = CH_3$; IIb, $R = C_2H_5$)

Complexes IIa and IIb were also obtained on slow crystallization of Ia and Ib from chlorinated solvents such as methylene chloride and chloroform, with abstraction of chlorine from the solvent, These cationic dialkylcobalt(III) chlorides were identified by spectroscopic and chemical analysis (Tables 1 and 2) as well as by comparison with the known iodide analogue $[CoR_2(bpy)_2]I$ previously reported by Mestroni et al. [2a].

The chloride complexes IIa and IIb are more stable than Ia and Ib in protic solvents such as H_2O and CH_3OH . Heating the D_2O solution of IIa and IIb for 4 h at 50°C caused only slight decomposition as proved by NMR spectroscopy. They are stable even in dilute (<1 N) aqueous solutions of HCl and H_2SO_4 , but decompose in more concentrated acids. The low reactivity of the $[CoR_2(bpy)_2]^+$ cation toward H_2O and HCl may be due, at least partly, to the positive charge on cobalt, which prevents the attack of proton on the complex.

Although the Co–R bond is stable in protic solvents, the irradiation of IIa with ultraviolet light caused facile decomposition of IIa in water at 15°C, giving mainly methane. Homolytic fission of the Co–CH₃ bond by photolysis probably gives methyl radicals, which would be further converted into methane in H₂O. Similar homolytic fission has been observed in the photolysis of methylcobal-

(3)

oxime(III), which gives methane [8]. The cationic complexes IIa and IIb show poor reactivity toward H_2 , CO and C_2H_4 . The starting material was recovered after prolonged reactions at room temperature. Blocking the coordination sites in IIa and IIb by probably serves to hinder the interaction of the substrates with cobalt.

The ionic complexes I and II underwent a facile metathesis reaction with sodium tetraphenylborate Na[B(C₆H₅)₄] in moist acetone to give $[CoR_2(bpy)_2]$ -[B(C₆H₅)₄]H₂O.

$$[CoR_{2}(bpy)_{2}][AlR_{4}] + Na[B(C_{6}H_{5})_{4}] \rightarrow [CoR_{2}(bpy)_{2}][B(C_{6}H_{5})_{4}] \cdot H_{2}O \qquad (5)$$

$$[CoR_{2}(bpy)_{2}]Cl + Na[B(C_{6}H_{5})_{4}] \rightarrow \qquad (III)$$

$$(II) \qquad in acetone/H_{2}O \qquad (IIIa, R = CH_{2}; IIIb, R = C_{2}H_{5})$$

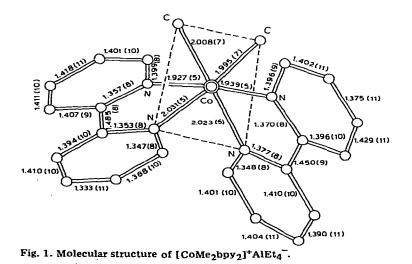
A metathesis of complex IIa with $Li[Al(C_2H_5)_4]$ also proceeds smoothly to give an ionic dimethylcobalt complex with the $[Al(C_2H_5)_4]^-$ anion [9a].

$$[Co(CH_3)_2(bpy)_2]Cl + Li[Al(C_2H_5)_4] \rightarrow [Co(CH_3)_2(bpy)_2][Al(C_2H_5)_4]$$
(IIa) in THF-hexane (IV) (6)

No exchange between the methyl groups bonded to cobalt and the ethyl groups in aluminate was confirmed by the ¹H NMR and IR spectroscopic analyses of IV showing only their characteristic signals of the dimethylcobalt cation and the tetraethyl aluminate anion.

Molecular structure of dialkylbis(2,2'.-bipyridine)cobalt(III) aluminate

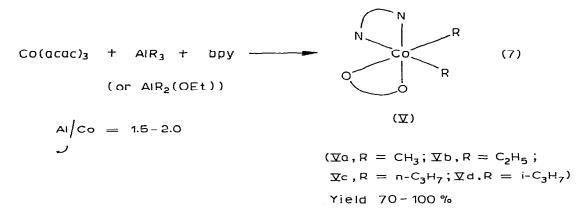
The molecular structure of IV obtained by the X-ray diffraction technique is illustrated in Fig. 1, together with relevant bond lengths. Detailed crystallographic



data will be reported elsewhere [9b]. This molecular structure agrees with the *cis* structure which we proposed on the basis of the ¹H NMR spectroscopic studies. The geometry around Co(III) is almost octahedral and no covalent bond between cobalt and the aluminum moiety was observed, indicating an ionic structure in the crystal. Bond lengths of Co–CH₃ are 1.995 and 2.008 Å, which are comparable with the known bond lengths of 1.99–2.01 Å in alylcobalt(III) complexes with macrocyclic ligands [10]. Longer distances of Co–N bonds *trans* to the methyl group (2.031 Å and 2.023 Å) than those of Co–N bonds *trans* to nitrogen (1.927 and 1.939 Å) demonstrates the strong *trans* influence of the methyl groups as proposed in the literature [10].

Formation of neutral dialkyl(2,4-pentanedionato)(2,2'-bipyridine)cobalt(III)

In contrast to the formation of ionic aluminate complexes at higher Al/Co ratios from the system of Co(acac)₃, AlR₃ (or AlR₂(OEt)) and bpy, neutral dialkylcobalt complexes having both acac and bpy ligands, *cis*-CoR₂(acac)(bpy), were obtained in good yields from the reaction mixtures at low Al/Co ratios:



where O O and N N represent 2,4-pentanedionato and 2,2'-bipyridine ligand, respectively. The remarkable variation of the products obtained in the reaction of Co(acac)₃, AlR₃ and bpy depending on the amount of organoaluminum employed suggests the presence of a delicate balance among the chemical species formed under the preparative conditions. The dimethyl-, diethyl-, and di-n-propylcobalt complexes of type V (Va-Vc) have been prepared also by the ligand exchange reaction of CoR₂(acac)(PR₃')₂ with bpy [2h].

Process of the formation of the alkylcobalt complexes

Alkyl exchange reaction of transition metal salts with alkylating reagent in Ziegler type catalysis has been considered as an important fundamental step [11] and much effort has been devoted to the isolation of alkylmetal complexes from these catalyst systems and to clarify the process of the alkyl exchange reaction [12]. In the present system the alkylation of $Co(acac)_3$ with alkylaluminum compounds is summarized as:

$$Co(acac)_{3} + bpy + AIR_{3} \xrightarrow{A1/Co = 1.5-2.0} CoR_{2}(acac)(bpy)$$

$$(V) \qquad (8)$$

$$A1/Co > 7 \qquad [CoR_{2}(bpy)_{2}][AIR_{4}]$$

$$(I)$$

Formation of V in the presence of lesser amounts of the aluminum compound suggests that the simple exchange reaction of 2,4-pentanedionato ligands with the alkyl groups in trialkylaluminum takes place. Similar alkylmetal complexes with 2,4-pentanedionato ligand have been isolated in reactions of iron [2g], cobalt [2h] and nickel [13] 2,4-pentanedionates with alkylaluminum compounds in the presence of suitable tertiary phosphine ligands. Further alkylation of V will lead to the formation of trialkylcobalt(III) species. Indeed, an analogue of Va, Co(CH₃)₂(acac)[P(CH₃)₂(C₆H₅)]₂, was found to be further alkylated by methyllithium to give the trimethylcobalt(III) compound Co(CH₃)₂[P(CH₃)₂-(C₆H₅)]₃, which is easily converted back to Co(CH₃)₂(acac)[P(CH₃)₂(C₆H₅)]₂ by the reaction with 2,4-pentanedione [14].

$$Co(acac)_3 + L + AlR_2OEt \rightarrow Co(CH_3)_2(acac)L_2$$

$$L = P(CH_3)_2(C_6H_5)$$

$$mer-Co(CH_3)_3L_3$$

Formation of a trimethylcobalt(III) complex containing the trimethylphosphine ligand also was reported by Klein et al. [2d]. Formation of a similar trialkylcobalt(III) complex, $CoR_3(bpy)_n$, also is expected in the present reaction system between $Co(acac)_3$ and AlR_3 in the presence of bpy. However, the supposed CoR_3 intermediate seems to be unstable. The monoalkylcobalt complex may be formed through the decomposition of the supposed CoR_3 species when a moderate amount of organoaluminum (Al/Co = ca. 4) is used *. In the presence of a large excess of AlR_3 , on the other hand, one of the three R groups in the CoR_3 species may shift to AlR_3 , giving a stable cationic dialkylcobalt complex with tetraalkylaluminate. Migration of an alkyl group R from a transition metal to aluminum is known [15].

 $Co(acac)_{3} + bpy + AlR_{3} \rightarrow CoR_{2}(acac)(bpy)$ $\downarrow +AlR_{3}$ $CoR_{3}(bpy)_{n} \xrightarrow{\mathcal{Q}}_{-RH, -R(-H)} CoR(bpy)_{2}$ $\downarrow +AlR_{3} \xrightarrow{etc.}$ $[CoR_{2}(bpy)_{2}][AlR_{4}]$

^{*} At first the complex was reported [2e] to have two R groups (CoR₂(bpy)₂), but later it was found to have one R group [11d].

A dark blue compound (presumably $CoR(bpy)_2$) was formed by dissolving complex Ia or Ib in donor solvents such as THF and acetone (see Experimental). The liberation of trialkylalyminum from Ia or Ib by complexing with the donor solvent and the successive reductive elimination of the resulting trialkylcobalt species may lead to the monoalkylcobalt complex.

$$[CoR_{2}(bpy)_{2}][AlR_{4}] \xrightarrow[solvent]{} [CoR_{3}(bpy)_{n}] + (solvent)AlR_{3}$$
(10)
$$|-RH, -R(-H) \text{ etc.}$$

$CoR(bpy)_2$ (blue complex)

Complex formation of trialkylaluminums with Lewis bases is well known [16] and the facile liberation of the aluminum component from alkyl/copper/aluminum complexes in a relatively basic solvent has been also reported [17].

Experimental

All preparations were carried out under purified inert gas (N₂ or Ar) or in vacuo. Solvents were purified by usual methods and stored under nitrogen before use. Tris(acetylacetonato)cobalt(III) (Tokyo Kasei Co., Ltd.) was used after recrystallization from benzene. Trialkylaluminums were obtained from Ethyl Coorporation Co., Ltd. and were used without further purification. Dialkylaluminum monoethoxides were prepared by the reaction of corresponding trialkylaluminum with equivalent amounts of ethyl alcohol. LiAlEt₄ was prepared by the reaction of AlEt₃ with Li metal [18]. ¹H NMR and IR spectra were recorded on JEOL-PS 100 and Hitachi Model EPS-3T or EPI-G3 spectrometers, respectively. Microanalyses were performed by Mr. Saito with a Yanagimoto CHN Autocorder Type MT-2. Electric conductivities were measured with a Yanagimoto Model MY-7 Conductivity Outfit. Gases evolved were analyzed by gas chromatography after collecting them by using a Toepler pump by which the volumes of the gases were measured.

Preparation of $[Co(CH_3)_2(bpy)_2][Al(CH_3)_4]$, Ia, and $[Co(C_2H_5)_2(bpy)_2] - [Al(C_2H_5)_4]$, Ib

Trimethylaluminum (3.8 g, 53 mmol) was added to a suspension of $Co(acac)_3$ (2.4 g, 6.7 mmol) and bpy (3.6 g, 23 mmol) in diethyl ether (60 ml) at – 60°C. The reaction mixture was warmed slowly to room temperature, giving a brown homogeneous solution. Precipitation of a deep red solid (powder) started after the solution had been stirred at room temperature for 1 h. After 10 h, the deep red solid which precipitated was separated by filtration, washed with hexane more than 5 times and dried in vacuo to yield 2.7 g of Ia (76%).

Complex Ib (2.8 g, 45%) was prepared similarly from Co(acac)₃ (2.4 g, 6.7 mmol), bpy (3.6 g, 23 mmol), and Al(C_2H_5)₃ (5.8 g, 51 mmol);

Acidolysis of Ia (0.157 mmol) with conc. H_2SO_4 gave CH_4 (0.856 mmol, 91%) and trace amounts of C_2H_4 and C_2H_6 . Acidolysis of Ib (0.103 mmol) with conc. H_2SO_4 gave C_2H_4 and C_2H_6 in a ratio of ca. 1/3. The total amount of gas evolved was 0.612 mmol (99%).

Thermolysis of Ia (59.8 mg, 0.123 mmol) at 180°C gave CH₄ (0.340 mmol) and a trace of hydrogen. Complex Ib (72.4 mg, 0.127 mmol) afforded C_2H_4

(0.249 mmol), C_2H_6 (0.353 mmol) and a trace of hydrogen on thermolysis at 180°C.

When complex Ib was dissolved in THF, the color of the solution gradually changed from red to dark blue accompanied by evolution of ethylene and ethane in a few hours. Dark blue crystals were formed on cooling and were separated by filtration. The IR spectrum of the resulting complex showed ν (C--H) bands at 2840 and 2900 cm⁻¹ (w), probably due to Co--CH₃, and several bands for coordinated bpy. No bands attributable to the aluminate moiety were observed. Acidolysis of the resulting complex (45.3 mg) by conc. sulfuric acid gave ethane (0.051 mmol). Complex Ia gave a similar color change. These compounds are tentatively assigned as CoR(bpy)₂ by comparing their spectral data with those of the monoalkylcobalt complexes previously reported *.

Reaction of Ia and Ib with dry hydrogen chloride

Addition of dry HCl (1.8 mmol) to Ia (70.8 mg, 0.145 mmol) in diethyl ether gave methane (0.542 mmol, 93% based on eq. 3) and IIa (68 mg). ν (C–H) for Co–CH₃ = 2930, 2860 and 2780 cm⁻¹. Complex Ib (81.0 mg, 0.141 mmol) reacted with dry HCl (2.0 mmol) giving ethane (0.628 mmol, 110%) and IIb similarly. A trace amount of hydrogen was also evolved in these reactions.

Conversion of Ia and Ib into $[Co(CH_3)_2(bpy)_2]Cl$, IIa and $[Co(C_2H_5)_2(bpy)_2]Cl$, IIb in chlorinated solvents

The complex Ia was dissolved in a mixture of CH_2Cl_2 (ca. 10 ml/g of the complex Ia) and hexane and the solution was allowed to stand at room temperature. After 3–5 days, the needles of IIa which had precipitated were collected by filtration and recrystallized from CH_2Cl_2 (yield 20–50%). The IR spectrum of IIa showed absorption bands of CH_2Cl_2 which is included into the crystals at 1420, 1240, 890 and 730 cm⁻¹. Crystallization from $CHCl_3$ also gave IIa having $CHCl_3$ as solvent of crystallization. Extensive washing of the solvated complexes with hexane gave non-solvated complexes.

Metathesis reactions of Ia, Ib, IIa, and IIb with $Na[B(C_6H_5)_4]$

Complex Ia (0.30 g) was mixed with Na[B(C_6H_5)₄] (0.73 g) in acetone (15 ml) at -78° C to give a red homogeneous solution. The solution was poured into a large excess of water to cause the instant precipitation of IIIa (in quantitative yield) which was collected by filtration and dried in vacuo. Metathesis reaction of Ib (0.19 g) with Na[B(C_6H_5)₄] (0.93 g) was performed similarly.

Addition of an aqueous solution of $Na[B(C_6H_5)_4]$ (0.177 g) to an aqueous solution of IIa (0.2049 mg) caused instantaneous precipitation of a red complex formulated as $[Co(CH_3)_2(bpy)_2][B(C_6H_5)_4]H_2O$. The complex was filtered, washed with distilled water until no chloride ion was detected in the filtrate by a test with a AgNO₃ solution, and dried in vacuo. Reaction of IIb with $Na[BC_6H_5)_4]$ was carried out similarly.

Reaction of IIa with LiAlEt₄

On mixing the complex IIa (0.9 g) and LiAlEt₄ (0.35 g) in THF (10 ml), a homogeneous red solution was obtained. n-Hexane (30 ml) was added to the red solution giving red needles of IV in a few hours. Isolation was carried

* See footnote on p. 354.

out at low temperature (ca. -30° C). Thermolysis of IV (0.097 mmol) at 150°C gave methane (0.110 mmol), ethane (0.142 mmol) and ethylene (0.095 mmol). Trace amounts of C₃H₆, C₃H₈ and n-C₄H₈ were also detected.

Photolysis of IIa by ultraviolet light

An aqueous solution (5 ml) of IIa (0.16 mmol) was irradiated with a 100W super high-pressure mercury lamp at 15°C for 2 h, giving mainly methane (0.02 mmol) accompanied by a trace of ethane. Further irradiation for a day led to complete decomposition of IIa.

Preparation of $[Co(C_2H_5)_2(acac)(bpy)]$ Vb

Al(C_2H_5)₃ (1.4 ml, 10 mmol) was added to a mixture of Co(acac)₃ (2.4 g, 6.7 mmol) and bpy (3.6 g, 23 mmol) suspended in 40 ml of diethyl ether at -78° C. The reaction mixture was warmed to room temperature and stirring of the reaction mixture for 1 h gave a dark brown homogeneous solution. Further stirring at room temperature for 2 h afforded a dark green solid which was separated by filtration and washed with hexane thoroughly to give Vb quantitatively. Complex Va was prepared similarly. The complexes Va, Vb, Vc, and Vd also were prepared analogously by the reaction of Co(acac)₃ with AlR₂(OEt) in the presence of bpy in diethyl ether (Al/Co = 1.5-2.0).

References

- 1 D. Dodd and M.D. Johnson, Organometal. Chem. Rev., 52 (1973) 1.
- 2 (a) G. Mestroni, A. Camus and E. Mestroni, J. Organometal. Chem., 24 (1970) 775; (b) R.B. King, Inorg. Chem., 5 (1966) 82; (c) J. Ellerman and W.H. Gruber, Angew. Chem., Int. Ed. Engl., 7 (1968) 129; (d) H.F. Klein and H.H. Karsch, Chem. Ber., 108 (1975) 944, 956; (e) T. Saito, Y. Uchida, A. Misono, A. Yamamoto, K. Morifuji and S. Ikeda, J. Organometal. Chem., 6 (1966) 572; (f) A. Yamamoto, A. Kitazume, L.S. Pu and S. Ikeda, J. Organometal. Chem., 6 (1966) 572; (f) A. Yamamoto, A. Kitazume, L.S. Pu and S. Ikeda, J. Organometal. Chem., 93 (1971) 371; (g) Y. Kubo, L.S. Pu, A. Yamamoto and S. Ikeda, J. Organometal. Chem., 84 (1975) 369; (h) T. Ikariya and A. Yamamoto, J. Organometal. Chem., 116 (1976) 231, 239; 118 (1976) 101; 120 (1976) 257; (i) M.W. Witman and J.H. Weber, Syn. React. Metal-Org. Chem., 7 (1977) 143.
- 3 T. Yamamoto, M. Bundo and A. Yamamoto, Chem. Lett., (1977) 833.
- 4 (a) L.S. Bresler, A.S. Khachaturov and I.Ya. Poddubnyi, J. Organometal. Chem., 64 (1974) 335;
 (b) C.G. Overberger and P.A. Jarovitzky, J. Polym. Sci., 3 (1965) 1483; (c) I.V. Nicolescu and E.M. Angelescu, J. Polym. Sci., 3 (1965) 1227.
- 5 J. Yamamoto and C.A. Wilkie, Inorg. Chem., 10 (1971) 1129.
- 6 J.P. Oliver and C.A. Wilkie, J. Amer. Chem. Soc., 89 (1967) 163.
- 7 L.M. Jackman, Nuclear Magnetic Resonance Spectroscopy, Pergamon, London, 1959; G.M. Whitesides,
 D. Holtz and J.D. Roberts, J. Amer. Chem. Soc., 86 (1964) 2628.
- 8 (a) H.P.C. Hogenkmap, H.A. Barker and R.S. Mason, Arch. Biochem. Biophys., 100 (1963) 353;
 (b) G.N. Schrauzer, L.P. Lee and J.W. Sibert, J. Amer. Chem. Soc., 92 (1970) 2997.
- 9 (a) D.G.H. Ballard, R. Fearce, J.L. Atwood and W.E. Hunter, J. Chem. Soc. Chem. Commun., (1976) 425; (b) S. Komiya, T. Yamamoto, A. Yamamoto, A. Takenaka and Y. Sasada, Acta. Crystallogr., to be published.
- 10 A. Bigotto, E. Zangrando and L. Randeaccio, J. Chem. Soc. Dalton, (1976) 96 and references therein.
- 11 (a) T. Keii, Kinetics of Ziegler-Natta Polymerization, Kodnasha, Tokyo, 1972: (b) M.M. Taqui Khan and A.E. Martell, Homogeneous Catalysis by Metal Complexes, Vol. II, Academic Press, New York and London, 1974; (c) J.C.W. Chien, Coordination Polymerization, Academic Press, New York and London, 1975; (d) A. Yamamoto and T. Yamamoto, Macromol. Rev., 13 (1978) 161 and references cited therein.
- 12 (a) S. Pasynkiewicz and A. Pietrzykowski, J. Organometal. Chem., 142 (1977) 205; (b) S. Tyrlik and M. Michalski, J. Moluc. Cat., 3 (1977/78) 391; J. Organometal. Chem., 102 (1975) 93; (c) F.B. Tebbe, G.W. Parshall and G.S. Reddy, J. Amer. Chem. Soc., 100 (1978) 3611.
- 13 (a) P.W. Jolly, K. Jonas, C. Kruger and Y.H. Tsay, J. Organometal. Chem., 33 (1971) 109; (b) A. Yamamoto, T. Yamamoto, T. Saruyama and Y. Nakamura, J. Amer. Chem. Soc., 95 (1973) 4073; Bull. Chem. Soc. Jap., 49 (1976) 589.

- 14 S. Komiya, A. Yamamoto and T. Yamamoto, Transition Metal Chem., to be published.
- 15 D.B. Carr and J. Schwartz, J. Amer. Chem. Soc., 99 (1977) 638.
- 16 T. Mole and E.A. Jeffery, Organoaluminum Compounds, Elsevier, Amsterdam, New York, 1972.
- 17 A. Miyashita and A. Yamamoto, Bull. Chem. Soc. Jap., 50 (1977) 1102.
- 18 K. Ziegler, H.G. Gellert, E. Holzkamp, G. Wilke, E.W. Duck and W.R. Kroll. Ann. Chem., 629 (1960) 172.